



6 Pin 35A Heavy Duty Connector Male Insert

High quality 6 Pin 35A Heavy Duty Connector Male Insert is offered by China manufacturer OUKERUI. Buy 6 Pin 35A Heavy Duty Connector Male Insert which is of high quality directly with low price. We would like to build a friendly cooperation with your company and create a better future together with high quality products. reasonable price and attentive service

Product Description

OUKERUI is a professional manufacturer of heavy duty connectors. 6 Pin 35A Heavy Duty Connector Male Insert The number of connectors is 16, with 35A operating current and 400/690V operating voltage. 6 Pins Rectangular Electric Heavy Duty Connector with Waterproof IP65. We have a wealth of experience. Quality checks can help you audit the factory or check the quality of goods before shipping.

Product Description

6 Pin 35A Heavy Duty Connector Male Insert is a Heavy Duty Connector manufacturer with TUV audit.We also have CE,UL,EAC certified high performance connectors. ISO quality management system. Patent configuration, easy installation, quick installation. Personalized interfaces for different scenarios. High quality raw material guarantee. Create more environmentally friendly products.

Model NO.	HZW-HSB-006M	
Contacts Surface Treatment	Silver/Glod Plated	
Housing Material	Die-Casting Aluminum Alloy	
Working Environments	IP65 for Various Harsh Environments	
Contact Cost	Pay Additional Cost for Crimp Contacts	
Specification	CE, UL, ROHS	

Basic Info.





Origin	China	
Production Capacity	3000pieces Per Day	
Certification	UL	
Contact Material	Copper	
Housing Coating	Anti-Corrosion Powder Spray	
Crimp Tooling	Available	
Transport Package	Poly bag and Double Cartons	
Trademark	Oukerui	
HS Code	8536900000	

SPECIFICATION


Model No.	HZW-HSB-006M
Terminal type	Screw Terminal
Housings material	Dia casting aluminum alloy
Working Voltage	400/690V
Rated Impulse Voltage	6KV
International protection(IP) grade	IP65
Flammability	VO
Mechanical Life Span	Min 500 times
Warranty	1 Year
Gender type	Male
Contacts' surface processing	Silver or Gold Plated
Mounting type	Bulkhead/Surface/ cable to cable
Insert Block	Top grade PC
Working Current	35A
Temperature Bearing Range	$-40^{\circ} \text{ C}^{\sim} + 125^{\circ} \text{ C}$
Pollution Degree	3
Transport packing	Carton



SPECIFICATION OF CONTACT

Material	Copper Alloy
Terminal	Screw/Crimp Terminal
Screw terminal tightening	1.2Nm
Surface Treatment	Silver/Gold Plated
Wire Gauge	4.0-6.0mm2 (AWG12-10)

6 Pin 35A Heavy Duty Connector Male Insert are extensively used in equipment that require electrical and signal connections, such as mold , machinery, construction machinery, textile machinery, transportation technology, electric energy, electric locomotives and so on various need electrical and petrochemical equipment.



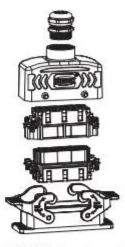


www.oukeruiconnector.com






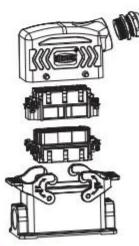
 开孔安装/Bulkhead mountig 側面进线/Side entry



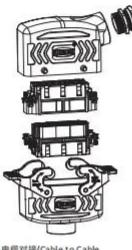
● 开孔安装/Bulkhead mounti g 頂部进线/Top entry




 表面安装/Surface mounti g 顶部进线/Top entry



 表面安装/Surface mounti g 側面进线/Side entry



 电缆对接/Cable to Cable 侧面进线/Side entry



通题对接/Cable to Cabl 顶部进线/Topentry

www.oukeruiconnector.com